
Step 1: Click on the Apply for Housing tab in self-service. Richard Bland College Test Student R00000009 .inks ▼ Sign Out There are no important messages. Room Selection No room selection processes to list. Room Assignments **≘** Dining Plans @ Adirondack Solutions, Inc - The Housing Director Self-Service v4.1.3 **Step 2:** Select the correct Application listed below. Richard Bland College and Credit Card Deposit Test Student R00000009 Links - Sign Out There are no important messages. Room Selection No room selection processes to list. Room Assignments **■** Dining Plans No active dining plans to list. © Adirondack Solutions, Inc - The Housing Director Self-Service v4.1.3

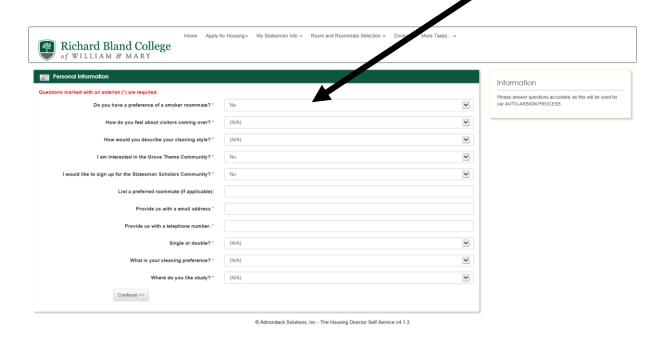
THD v4.0

How To Apply For Housing

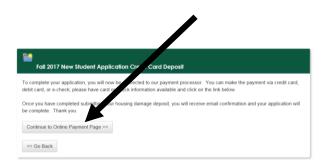
Step 3: Review and Sign the Housing Terms and Conditions Document.



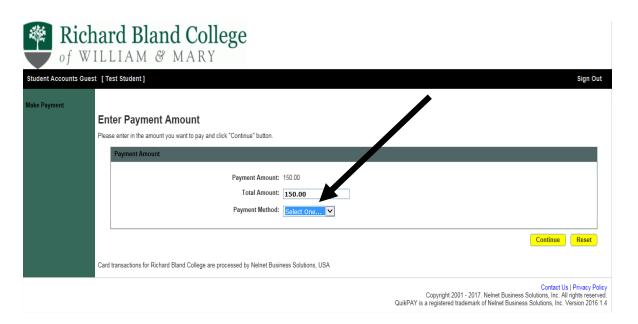
Step 4: Complete the Housing Application Questionnaire.



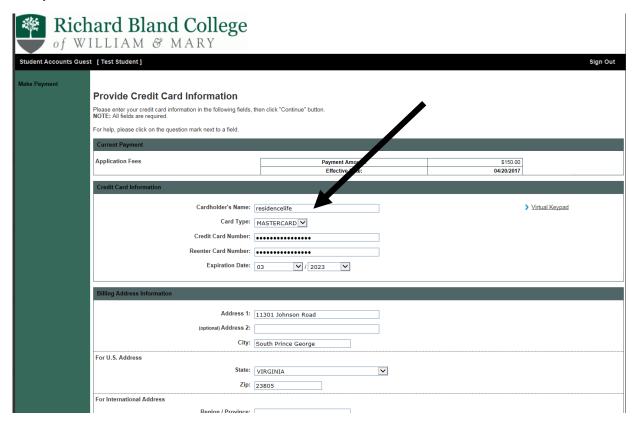
Step 5: Continue to Payment Page to Pay Housing Damage Deposit.



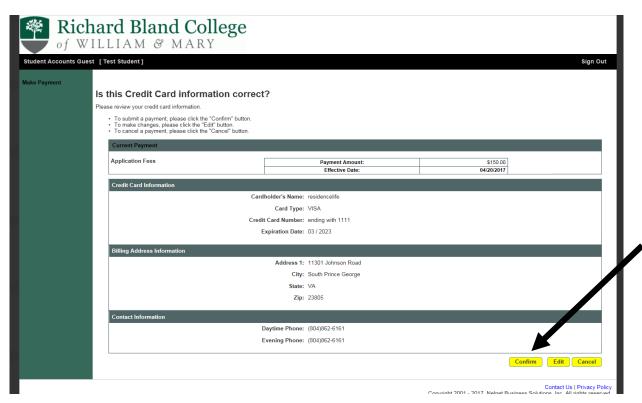
Step 6: Enter in your payment method and select Continue.



Step 7: Provide us with credit card information and select Continue.



Step 8: Verify that payment information is correct and confirm payment.



Step 9: Your Housing Application is now complete. An email will be sent to your email address as confirmation.

